

Super "S" 200G Washer W5105S - 25 lb

Features and benefits

- Compass Pro® microprocessor offers:
 - Large display and one control knob for easy program selection
 - Language selection
 - Real time clock for time of day pricing
 - Quick selection and option buttons for the most frequently used wash programs and options
- AWS Automatic Water Savings:
 - Save up to 30% on water with AWS automatically. With every wash cycle, AWS determines the actual weight of the load and adds precisely the right amount of water, significantly reducing water consumption and energy costs
- Extremely low water and energy consumption
- Four compartment detergent box for manual dosing of powder or liquid detergent
- High extraction force for efficient de-watering
- Door with gasket and strong hinges built for heavy duty operation
- Stainless and galvanized steel in all vital parts for high degree of rust protection
- · SuperBalance guarantees the correct extraction force
- Sanitizing Rinse for greater customer satisfaction
- Single phase electrical for easy installation & lower costs

Main options

- Automatic liquid detergent supply (optional I/O board)
- · Stainless steel front panel
- Drain pump
- · Unique text messaging option
- · Voice guidance option



Coin, card ready, & OPL models available.

Images shown are a representation of the product only and variations may occur.


Main specif	fications	W5105S					
Max. capacity	filling factor 1:9		kg/lb	11/25			
Drum,	volume		litre/ft ³		105	/3.7	
	diameter		ø mm/inch		595 / 2	3 7/16	
Extraction			rpm		77	76	
G-factor					20	00	
Standard heating alternatives electricity			kW	-			
Low energy heating alternatives electricity		kW	-				
		steam			>	(
		non-heate	ed		>	(
Modified energy factor****				2.03			
Water factor****	*				6.	.1	
Consumption data 6S03/6L33				El		Steam***	
"Warm" *				Full load, 11 kg / 24 lb	Half load**, 5.5 kg / 12 lb	Full load, 11 kg / 24 lb	Half load**, 5.5 kg / 12 lb
Total time			min	27	25	27	25
Water consump	otion (cold+hot)		litre/gallon	85/23 + 6/1	46/12 + 4/1	85/23 + 6/1	46/12 + 4/1
Energy consumption (motor/heating/hot water) kWh				0.10/0.9/0.4	0.10/0.45/0.25	0.10/-	0.10/-
Steam consum	ption		kg/lbs	-	-	2.0/4.4	1.1/2.4
Residual moist	ure		%	61	68	61	68
 Programs with AWS. Depending on steam 	9°F cold water and 149°F hot water. pressure. If on theoretical calculations and not	lab tests, with AWS pr	ogram.				

Certified in accordance with ISO 9001 and ISO 14001 and approved IP 24D. Certified in accordance with UL/ETL standards.



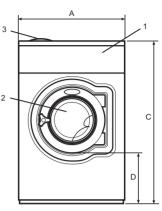
Electrical connections*								
Heating alternative	Main voltage	Hz	Heating power kW	Total power kW	Recommended ITCB A			
Electric heated	208-240V 1 ~ 208-240V 3 ~ 440/480V 3 ~	60 60 60	3.0/7.5/10.0 3.0/7.5/10.0 7.5/10.0	3.3/7.8/10.3 3.3/7.8/10.3 7.8/10.3	25/50/60 15/25/35 15/20			
Steam or Non heated	120-480V 1/3 ~	60	-	1.0	15			

Water and steam connection	W5105S			
Water valves Water pressure Capacity at 300 kPa Drain valve Draining capacity Steam valve Steam pressure Liquid detergent supplies	DN/inch psi I/min ø mm/inch I/min DN/inch psi	20 / 3/4 30-90 20 75 / 3 170 15 / 1/2 40-90 5		
Floor requirements				
Frequency of the dynamic force Floor load at max extraction	Hz kN	12.9 1.9 ± 3.0		
Sound levels				
Sound power level (IEC 60704-2-4) wash extraction	dB(A) dB(A)	63 71		
Heat emission				
% of installed power, max	5			
Shipping data				
Weight Shipping volume	net, kg/lbs crated, kg/lbs m³/ft³	145 / 319.7 167 / 368.2 0.9 / 31.8		
Accessories				
Steel base Hose kits for water or steam Fluff collector		x x x		
Dimensions in mm/inch				
A Width B Depth C Height D E F G H I J K L M N O		720 / 28 3/8 705 / 27 3/4 1200 / 47 1/4 365 / 14 3/8 740 / 29 1/8 910 / 35 13/16 45 / 1 3/4 1115 / 43 7/8 215 / 8 7/16 130 / 5 1/8 1095 / 43 1/8 910 / 35 13/16 420 / 16 9/16 100 / 3 15/16 235 / 9 1/4		
2 Door opening ø 365 mm / 14 3/8 inch 3 Detergent box	9 Electrical conne	Drain Liquid detergent supply Electrical connection		

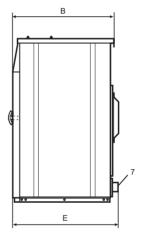


^{*} Other voltages available, see installation manual

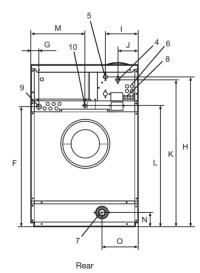
5 Hot water



Front



Side view



Art. No. 438918503US/2013.05.03 We reserve the right to alter specifications without notice.

For Electrolux Professional Laundry Solutions in North America, please contact: